

## PRODUCT DATASHEET

AutroGuard® V-530 multicriteria protector series

#### **Features**

- Certification according to IEC61508 SIL2 (pending)
- · Available in EX ia and EX ic versions
- MultiAngle/MultiWavelength optical smoke sensing technology
- Rate of Rise Heat sensing technology
- 3 certified smoke sensitivity classes
- 6 certified Heat Response Categories
- Integrated sounder (optional)
- Integrated visual alarm device (VAD) (optional)
- Occupies only one address even with visual alarm device and sounder
- 360° visible integrated dual color LED indicator
- Ultra-low current consumption
- · Automatic addressing in the base
- Patented rotatable bayonet ring for easy and reliable mounting
- Integrated short circuit isolator in the base
- Integrated tag holder on the base

## Application/Description

AutroGuard® V-530 is SIL2-certified (pending) multicriteria protector series. Specific Ex ia or Ex ic versions are available for use in use in intrinsically safe areas EX zone 0, 1 and 2. It provides a new generation technology that simplifies installation and commissioning, and increases fire safety.

Extreme sensor dynamics provide reliable detection that has greatly reduced detection time and nuisance alarms, and expanded the use to cover even more application areas. The type of operation is configurable to Heat, Optical or Multisensor, covering several applications.

It has a wide range of fire safety features included in one single device, providing significant reduction of wiring and installation costs - and a cleaner look.

The self-sensing technology ensures that the protector is as reliable as when it left the factory for its entire life cycle.



### DYFI<sup>3D</sup> technology

AutroGuard® utilizes *DYFI*<sup>3D</sup> technology; MultiAngle/ MultiWavelength detection with advanced algorithms analyze the unique signatures for each type of fire and nuisance source in a 3D space, enabling the protector to accurately distinguish between real fires and nuisance alarm sources.

### SelfVerify

The SelfVerify system function provides a calibrated and automatic self-test every 24 hours. It tests the signal path to the system panel, alarm devices and output units. In this way, the self-test ensures that the protector is able to initiate an alarm when it should, and at the correct sensitivity level according to EN 54 part 5 and 7 throughout its lifetime.

Additionally, an advanced Pulse Response Signal analysis is run every other second, verifying 100 % of the components in the signal chain and 99% of the components in the protector.



#### **Cover Detection**

AutroGuard® V-530 provides Cover Detection as a standard feature. We use ultraviolet light to detect if the protector is covered by a dust cap or any other object, and a fault message will appear. The feature can be turned off during maintenance.

## Integrated sounder (not available for UL variants)

AutroGuard® can be delivered with an integrated EN 54-3 approved sounder. (optional). Sound patterns and sound levels are configurable, with a maximum output sound output of 93 dBA at 1 m range.

### **Integrated Visual Alarm Device (VAD)**

AutroGuard® can be delivered with a high efficiency EN 54-23 compliant integrated Visual Alarm Device (VAD) (optional). The VAD is available in white color, and is configurable to 4 different intensities. The flash rate is configurable (1 or 2 sec.)

### **Operation classes**

AutroGuard® can be set to three different *Operation Classes*, allowing you to choose the protector's detection method and calculation.

Operation class	Description
Multi	Optical and heat detection (Heat Response Categories (EN 54-5) apply)
Heat only	Thermal detection only (Heat Response Categories (EN 54-5) apply)
Smoke only	Optical detection only

### Sensitivity classes

AutroGuard® can be programmed to three different sensitivity classes, with a fourth, extra high class for specific variants.

Sensitivity class	Application
High	Clean environments, for example laboratories, data rooms etc.
Medium	Normal environments, for example offices and hospitals etc.
Low	Industrial environments, for example, factories and warehouses etc.
Extra high (Not EN 54 compliant)	Electrical installations, cabinets, server rooms etc. (Available in specific variants)

### Heat response categories

AutroGuard® can be set to six different heat response categories (EN 54-5).

Category	Typical application temperature °C	Maximum application temperature °C	Minimum static response temperature °C	Maximum static response temperature °C
A1	25	50	54	65
A1S	25	50	54	65
A1R	25	50	54	65
A2S	25	50	54	70
В	40	65	69	85
C*	55	80	84	100

<sup>\*</sup>Applies to heat only



# **Technical specifications**

Dimensions	See "Dimensions and outlines"			
Weight	127 g (172 g including base)			
Housing material	PC ABS, flammability classification UL94 V-0			
Colour	White: RAL9010			
Ingress protection	IP44D (IP55 when used with conduit b	ox)		
Current consumption base - Average	60 μΑ	,		
Current consumption protector - Average	60 μΑ			
Current consumption – Normal (base + protector)	120 μΑ			
Current consumption - alarm indicator (Red LED indicator ON)	1,8 mA			
Current consumption - fault indicator (Yellow LED indicator ON)	2.3 mA			
Quiescent Current Sounder	160μA (+ 120μA for protector and bas	e)		
Quiescent Current VAD	320μA (+ 120μA for protector and bas	e)		
Quiescent Current Sounder + VAD	360μA (+ 120μA for protector and bas	e)		
Minimum and maximum rated operating voltage	10,0V - 26,0V for protector base 18,0V - 26,0V for protector base when mounted on protector	add-on boards (VAD/Sounder) are		
Rated operating voltage (applies to UL variant)	24,0V for protector			
Average current consumption alarm	1,9 mA (the alarm current is the quies	cent current + LED indicator current)		
Average current consumption with external LED	5,40 mA			
Sensitivity (applies to UL variant)	2.16% ± 0.54% %/ft obscuration			
Heat detector spacing (applies to UL variant)	30 x 30 ft			
Protector base  System compatibility	V-110 standard base with SIL2 approval, with remote LED output for protector series V-530 V-120 EX base with SIL2 approval, without remote LED output for protector series V-530  • V-430/V-530: AutroSafe system version 4.11 or newer			
	<ul> <li>System version 4.11.3 or newer is required for variants with integrated alarm devices.</li> <li>AutroGuard Protectors require AutroSafe loop panel: version 1.6 or newer</li> <li>AutroGuard Protectors require Autroprime version 2.2.0</li> <li>Loop Driver Module BSD-310/BSD-311 revision 7 or newer</li> </ul>			
Operating temperature for EN variants	-30 to +70 °C (+80 °C when configured to heat detection only)			
Operating temperature for V-530/EXIA	-30 to +70 °C			
Operating temperature for UL variants	0 to +38 °C			
Storage temperature	Maximum 85 °C			
Operating humidity	10 % - 95 % RH (non-condensing)			
Cable requirements	Minimum 0.14 mm <sup>2</sup> / AWG26 Maximum 2.5 mm <sup>2</sup> / AWG14			
Country of origin	Norway			
EN 54 approval	Heat	EN 54-5:2017		
	Optical smoke	EN 54-7:2018		
	Multisensor	EN 54-29:2015		
	Short circuit isolator (Base)	EN 54-17:2005		
Maritime approval (M variants)	MED B			
UL approval (UL variants are not EN54 approved)	Smoke and Multi: UL 268, ULCS529 Heat (only Heat Response Category A1 is UL approved): UL 521, ULC S530			
For details on certifications, see Autronica's product	web.			



# Technical specifications, integrated visual alarm device (VAD)

VAD colour	VAD intensity	Current consumption VAD 0,5Hz (LED indicator not incl)	Current consumption VAD 1Hz (LED indicator not incl)	Description
White	High Intensity: C-3-12	21,0 mA	-	At a given mounting height, the Coverage
	Medium Intensity: C-3-9	13,8 mA	-	Volume of a VAD is defined by the diameter of the coverage, given in
	Low Intensity: C-3-6	10,6 mA	20,8mA	meters.
	Open Class <b>O-2,5-4</b> (specified at 2.5 m height)	4.8 mA	8,9mA	Example:
Red	High Intensity: C-3-8	19.7 mA	-	C-3-12 corresponds to a ceiling-mounted device giving a coverage cylindrical
	Low Intensity: C-3-5	12.8 mA	-	volume of 12 m at 3 m height. For
	Open Class <b>O-2,5-4</b> (specified at 2.5 m height)	8.5 mA	16,6mA	a white VAD, high intensity is to be configured.

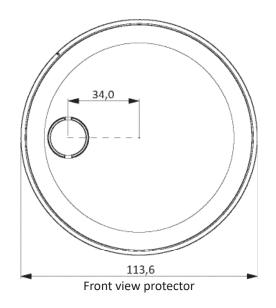
# Technical specifications, integrated visual alarm device (VAD) and sounder

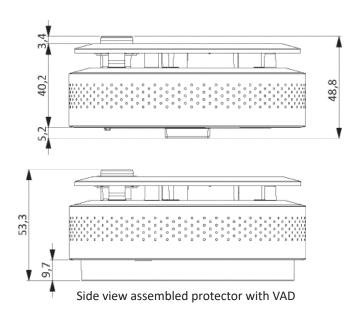
Technical specifications INTEGRATED VAD + Sounder						
VAD colour	VAD intensity	Current Consumption VAD + Sounder (LED indicator NOT included) 0,5Hz		Current Consumption VAD + Sounder (LED indicator NOT included) 1Hz		Description
White	High Intensity: C-3-12	23,3mA	26,9mA	-	-	At a given mounting height, the Coverage
	Medium Intensity: C-3-9	16,1mA	19,7mA	-	-	Volume of a VAD is defined by the diameter of the coverage, given in meters.
	Low Intensity: C-3-6	12,9mA	16,4mA	23,1mA	26,7mA	
	Open Class <b>O-2,5-4</b> (specified at 2.5 m height)	7,1mA	10,6mA	11,2 mA	14,8 mA	Example:
Red	High Intensity: C-3-8	22,0mA	25,5mA	-	-	C-3-12 corresponds to a ceiling-mounted device giving a coverage cylindrical
	Low Intensity: C-3-5	15,1mA	18,6mA	-		volume of 12 m at 3 m height. For
	Open Class <b>O-2,5-4</b> (specified at 2.5 m height)	10,8mA	14,3mA	18,9mA	22,4mA	a white VAD, high intensity is to be configured.

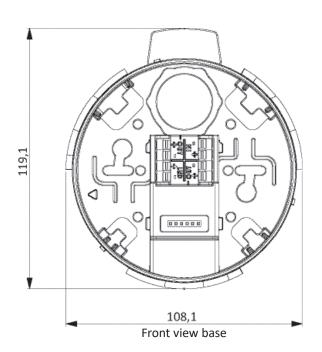
# Technical specifications, integrated sounder (FAD)

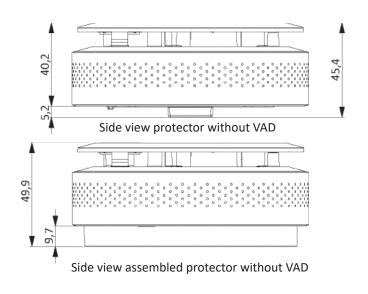
Sound pressure (dB @ 1m)	High volume - maximum: 93 dBA @ 1 m range	
Current consumption, sounder	High volume: 5.8 mA	
	Low volume: 2.2 mA	
Sound patterns	16 standard tone types/frequencies and corresponding ringing patterns are available. In addition, ringing patterns for the standard tone types/frequencies can be configured to meet other user requirements.	

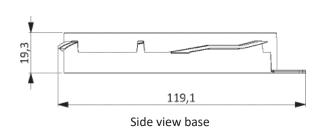
# Dimensions and outlines (in mm)













## **Ordering information**

Use the matrix to find the correct part number. The example below shows the type key for an intrinsically safe V-530 for zones 0, 1 and 2.

Model	Description	Description					
V-530	AutroGuard® m	nulticriteria protec	criteria protector with SIL2 approval (pending)				
	Туре	Additional fo	Additional functions/alarm types				
	Blank	No additional	functions/output				
	EXIA	Intrinsically sa	ife for zone 0, 1 an	d 2. ATEX / IECEX / CSA / INMETRO must be specified.			
	EXIC	Intrinsically sa	ife for zone 2. ATE	( / IECEX / CSA / INMETRO must be specified.			
	S-VADW	Sounder and v	white VAD*				
		Туре	Colour				
		Blank	White RAL90	010			
			Туре	Extra features / Certification			
			Blank	No extra features			
			HS	Extra high sensitivity**			
			UL	UL 268, ULC S529, UL 521, ULC S530			
116- V-530 -	- EXIA	_					

Example

Part number: 116-V-530-EXIA

### **Accessories**

Part number	Description
116-WAS-2000	AS2000 loop diagnostic tool
116-BWP-143A/AG	Air duct sampling unit
116-BWP-143A-SS/AG	Air duct sampling unit in stainless steel
116-BWP-100/20/AG	Conduit box 20 mm
116-BWP-100/25/AG	Conduit box 25 mm
116-WBJ-220	AutroGuard removal tool
116-WBJ-5/07	Test gas
116-WBJ-10	Testifire smoke and heat sensor test tool

<sup>\*</sup>SIL2 certification (pending) is not available for sounder and white VAD functions. For detection only. Sounder is not available for UL variants.

<sup>\*\*</sup> Extra high sensitivity is available with EXIA and EXIC variants only.